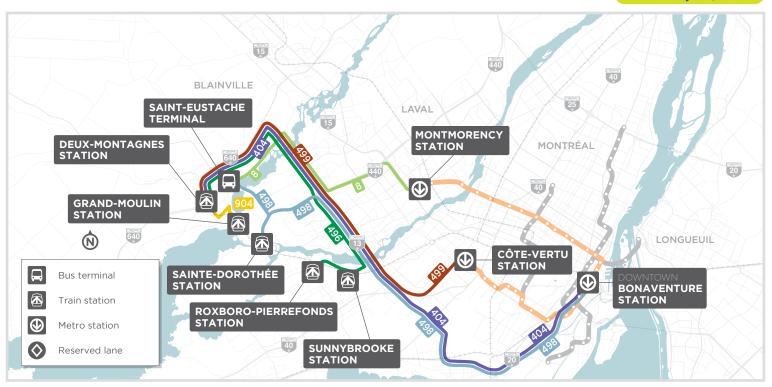


MITIGATION MEASURES FOR THE REM GRAND-MOULIN STATION

As of July 26, 2021



PREFERRED ROUTE

TO DOWNTOWN MONTRÉAL

- Shuttle 904 from Grand-Moulin station to Deux-Montagnes station (± 10 min)*
- **2** Transfer between different transportation modes (± 5 min)
- **3** Shuttle **404** from Deux-Montagnes to the Mansfield terminal in Montréal*

FREQUENCY AND TRANSIT TIME

PEAK HOURS (4:45 a.m. to 9 a.m. and 2:45 p.m. to 6:30 p.m.)			OFF-PEAK HOURS			
STATION	FREQUENCY	TRANSIT TIME	STATION	FREQUENCY WEEKDAYS (OFF-PEAK) AND SUNDAY	FREQUENCY SATURDAY	TRANSIT TIME
Grand-Moulin	30 min	± 1 hr to 1 hr 15	Grand-Moulin	2 hr	1 hr	± 1 hr 05
Deux-Montagnes	15 min	± 45 à 60 min	Deux-Montagnes	2 hr	1 hr	± 50 min

 \rightarrow (continued)

* Stops from Grand-Moulin station were temporarily moved on chemin d'Oka near Holy-Family church for departures and near Saint-Agapit church for return trips. On weekdays, the route is served by minibuses and links Grand-Moulin and Deux-Montagnes stations. On weekends, Shuttle 404 serves both stations. Shuttle 404 service is available from 4:55 a.m. to 11:30 p.m. on weekdays, from 6:30 a.m. to 12:30 a.m. on Saturday, and from 7:30 a.m. to 11:35 p.m. on Sunday. Please note that the shuttle route ends at the Downtown terminal on weekends. The route goes along the shoulders of autoroute 640 and autoroute 13 as well as along the autoroute 20 reserved lane.

MITIGATION MEASURES FOR THE REM GRAND-MOULIN STATION

As of July 26, 2021

PREFERRED ROUTE

TO THE CÔTE-VERTU METRO

Shuttle 499 from Deux-Montagnes station to Côte-Vertu metro

FREQUENCY AND TRANSIT TIME

PEAK HOURS (5 a.m. to 9 a.m. and 3 p.m. to 6:30 p.m.)			OFF-PEAK HOURS		
STATION/ METRO STATION	FREQUENCY	TRANSIT TIME	STATION/ METRO STATION	FREQUENCY	TRANSIT TIME
Deux-Montagnes	30 min	± 50 to 60 min	Deux-Montagnes	2 hr	± 40 to 50 min
Côte-Vertu	30 min	± 50 to 60 min	Côte-Vertu	2 hr	± 40 to 50 min

PREFERRED ROUTE

TO WEST ISLAND

Shuttle 904 from Grand-Moulin station to Deux-Montagnes station (± 10 min)

2 Transfer Transfer between different transportation modes (± 5 min)

3 Shuttle **496** between Deux-Montagne station and Roxboro-Pierrefonds station via Sunnybrooke station

FREQUENCY AND TRANSIT TIME

PEAK HOURS — 6:10 A.M. TO 8:10 A.M. Only three departures during peak hours PEAK HOURS - 4:10 P.M. TO 6:10 P.M. Only three departures during peak hours TRANSIT TRANSIT **STATION STATION** TIME TIME Grand-Moulin \rightarrow Roxboro-Pierrefonds ± 1 hr 10 Roxboro-Pierrefonds → Grand-Moulin ± 1 hr 15 Deux-Montagnes → Roxboro-Pierrefonds Roxboro-Pierrefonds → Deux-Montagnes ± 55 min ± 1 hr Grand-Moulin \rightarrow Sunnybrooke ± 1 hr Sunnybrooke → Grand-Moulin ± 1 hr 05 Deux-Montagnes → Sunnybrooke Sunnybrooke \rightarrow Deux-Montagnes ± 45 min ± 50 min

TRAVEL OPTIONS

or

- Line 8 from Saint-Eustache terminal to Montmorency station (± 40 min)

+ 30 min between Montmorency and Bonaventure

- 오 Shuttle 498) from Saint-Eustache terminal, via Sainte-Dorothée station, to Mansfield terminal*

FREQUENCY AND TRANSIT TIME

PEAK HOURS (5 a.m. to 9 a.m. and 3 p.m. to 6:30 p.m.)					
TERMINAL/ STATION	FREQUENCY	TRANSIT TIME			
Saint-Eustache	30 min	± 1 hr to 1 hr 20			
Sainte-Dorothée	30 min	± 45 to 60 min			

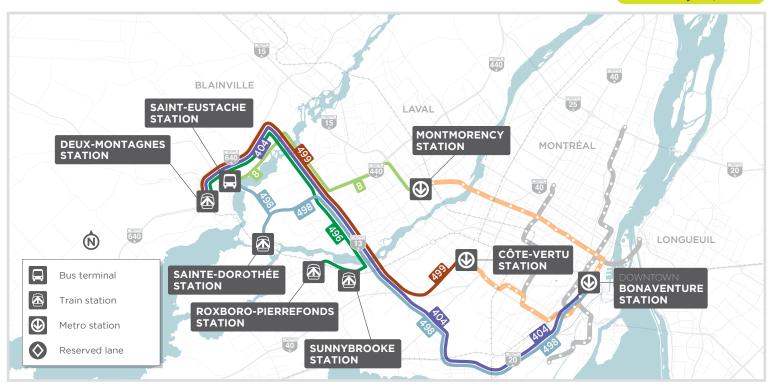
 \rightarrow (continued)

* Shuttle 499 only operates during peak weekday hours.



MITIGATION MEASURES FOR THE REM DEUX-MONTAGNES STATION

As of July 26, 2021



PREFERRED ROUTE

TO DOWNTOWN MONTRÉAL

Shuttle 404 from Deux-Montagnes to the Mansfield terminal in Montréal*

FREQUENCY AND TRANSIT TIME

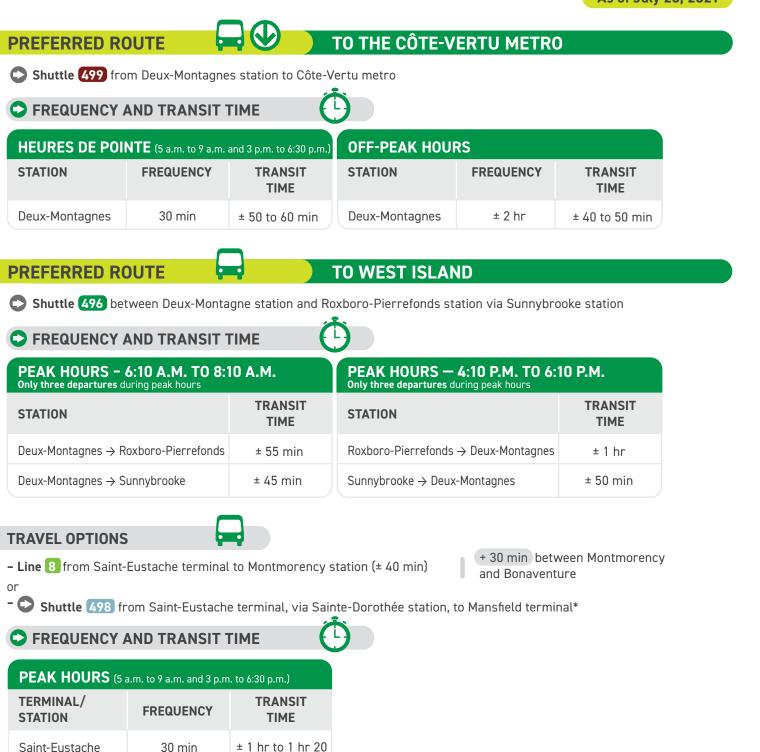
	PEAK HOURS (4:45 a.m. to 9 a.m. and 2:45 p.m. to 6:30 p.m.)		OFF-PEAK HOURS		
STATION	FREQUENCY PEAK HOURS	TRANSIT TIME	FREQUENCY OFF-PEAK AND SUNDAY	FREQUENCY SATURDAY	TRANSIT TIME
Deux-Montagnes	15 min	± 45 to 60 min	2 hr	1 hr	± 50 min

 \rightarrow (continued)

^{*} On weekdays, shuttle 404 runs between 4:55 a.m. and 11:30 p.m. On weekends, the shuttle runs between 6:30 a.m. and 12:30 a.m. on Saturday and between 7:30 and 11:35 on Sunday, and goes to Centre-Ville terminal. The route goes along the shoulders of autoroute 640 and autoroute 13, as well as along the autoroute 20 reserved lane.

MITIGATION MEASURES FOR THE REM DEUX-MONTAGNES STATION

As of July 26, 2021



* Shuttle 498 only operates during peak weekday hours.

30 min

± 45 to 60 min

Sainte-Dorothée

MITIGATION MEASURES FOR THE REM

SAINTE-DOROTHÉE STATION - Laval Sector

As of July 26, 2021



 \rightarrow (continued)

* The service starts at Saint-Eustache terminal and makes a stop at Sainte-Dorothée station. Shuttle 498 only operates during peak weekday hours.

MITIGATION MEASURES FOR THE REM

SAINTE-DOROTHÉE STATION – Laval Sector

As of July 26, 2021

		IU WEST ISLAND				
Line 730 from Sainte-Dorothée station to Sunnybrooke and Roxboro-Pierrefonds stations						
FREQUENCY AND TRANSIT TIME						
PEAK HOURS - 6:40 A.M. PEAK HOURS - 5 P.M. Only one departure during morning peak hours Only one departure during morning peak hours						
STATION	TRANSIT TIME	STATION	TRANSIT TIME			
Sainte-Dorothée \rightarrow Roxboro-Pierrefonds	± 40 min	Roxboro-Pierrefonds \rightarrow Sainte-Dorothée	± 40 min			
Sainte-Dorothée → Sunnybrooke	± 35 min	Sunnybrooke \rightarrow Sainte-Dorothée	± 35 min			

TO THE CÔTE-VERTU METRO

PREFERRED ROUTE

Line 744 from Sainte-Dorothée station to the Côte-Vertu metro

FREQUENCY AND TRANSIT TIME

PEAK HOURS (5 a.m. to 8 a.m. and 3 p.m. to 6:30 p.m.)					
STATION/METRO FREQUEN		TRANSIT TIME			
Sainte-Dorothée	1 hr	± 40 min			
Côte-Vertu	1 hr	± 45 min			

TRAVEL OPTIONS



To Côte-Vertu station

- Line 144 from Sainte-Dorothée station to Côte-Vertu station (± 45 min)
- Line 151 from Sainte-Rose station to Côte-Vertu station (± 55 min)
- Line 902 between Le Carrefour terminal and Côte-Vertu station (± 40 min)
- + 25 min between Côte-Vertu and Bonaventure stations

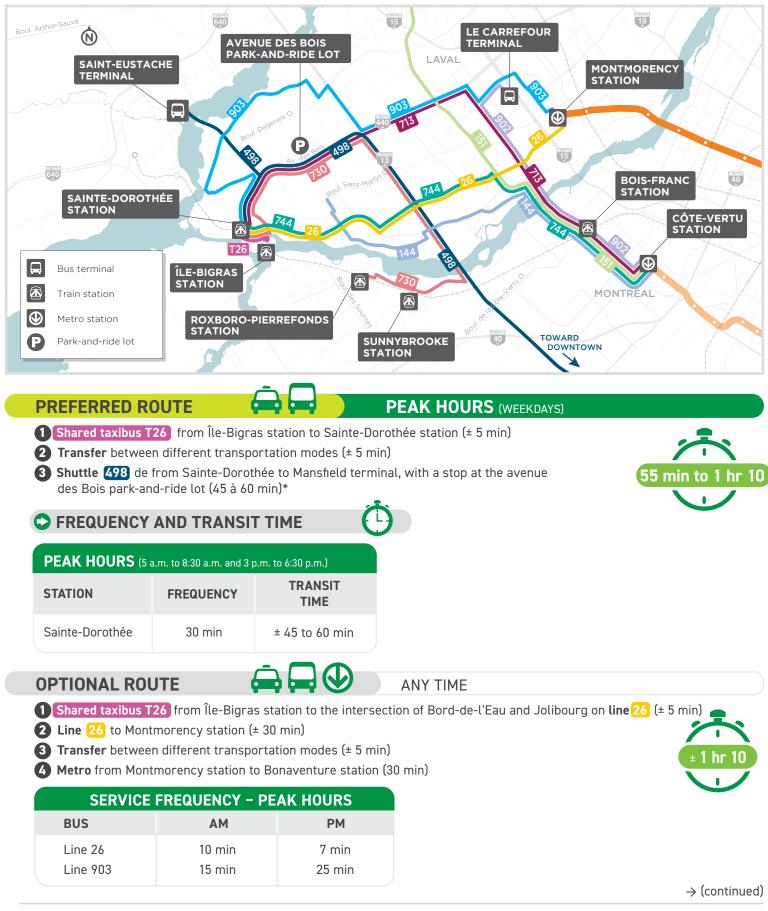
- or
- 1 Shared taxibus T27* Laval-sur-le-Lac/Park-and-ride/Sainte-Dorothée station (± 15 min)
 - 2 Shuffle 498 from Sainte-Dorothée station to Mansfield terminal (± 45 à 60 min)
 - \rightarrow or line 730 from Sainte-Dorothée station to Sunnybrooke and Roxboro-Pierrefonds stations (± 40 min)
 - \rightarrow or line 744 from Sainte-Dorothée station to the Côte-Vertu metro (± 45 min)

* On-request service, only from 4:50 to 9 a.m. and from 2:50 to 7:30 p.m.

MITIGATION MEASURES FOR THE REM

ÎLE-BIGRAS STATION – Laval Sector

As of July 26, 2021



* Shuttle 498 only operates during peak weekday hours.

MITIGATION MEASURES FOR THE REM

GARE ÎLE-BIGRAS - Secteur Laval

As of July 26, 2021

PREFERRED ROUTE



1 Shared taxibus T26 from Île-Bigras station to Sainte-Dorothée station (± 5 min)

2 Transfer between different transportation modes (± 5 min)

3 Line 730 from Sainte-Dorothée station to Sunnybrooke and Roxboro-Pierrefonds stations

FREQUENCY AND TRANSIT TIME



PEAK HOURS — 6:40 A.M. Only one departure during morning peak hours		HEURE DE POINTE - 17 H Only one departure during morning peak hours		
STATION	TRANSIT TIME	STATION	TRANSIT TIME	
Sainte-Dorothée → Roxboro-Pierrefonds	± 40 min	Roxboro-Pierrefonds \rightarrow Sainte-Dorothée	± 40 min	
Sainte-Dorothée \rightarrow Sunnybrooke	± 35 min	Sunnybrooke \rightarrow Sainte-Dorothée	± 35 min	

PREFERRED ROUTE

TO THE CÔTE-VERTU METRO

1 Shared taxibus T26 from Île-Bigras station to Sainte-Dorothée station (± 5 min)

2 Transfer between different transportation modes (± 5 min)

3 Line 744 from Sainte-Dorothée station to the Côte-Vertu station

FREQUENCY AND TRANSIT TIME

PEAK HOURS (5 a.m. to 8 a.m. and 3 p.m. to 6 p.m.)				
STATION/METRO	FREQUENCY	TRANSIT TIME		
Sainte-Dorothée	1 hr	± 40 min		
Côte-Vertu	1 hr	± 45 min		

TRAVEL OPTION

To Montmorency station

SERVICE CONTINUITY

- Line 903 from Sainte-Dorothée station to Montmorency terminal (± 50 min)

+ 30 min between Montmorency and Bonaventure

OFF-PEAK HOURS AND WEEKENDS

- Line 26 from Sainte-Dorothée station to Montmorency terminal (± 30 min)
- Line 903 from Sainte-Dorothée station to Montmorency terminal (± 50 min)
 Shared taxibus T26 with transfer to line 26 (± 35 min)

+ 30 min between Montmorency and Bonaventure